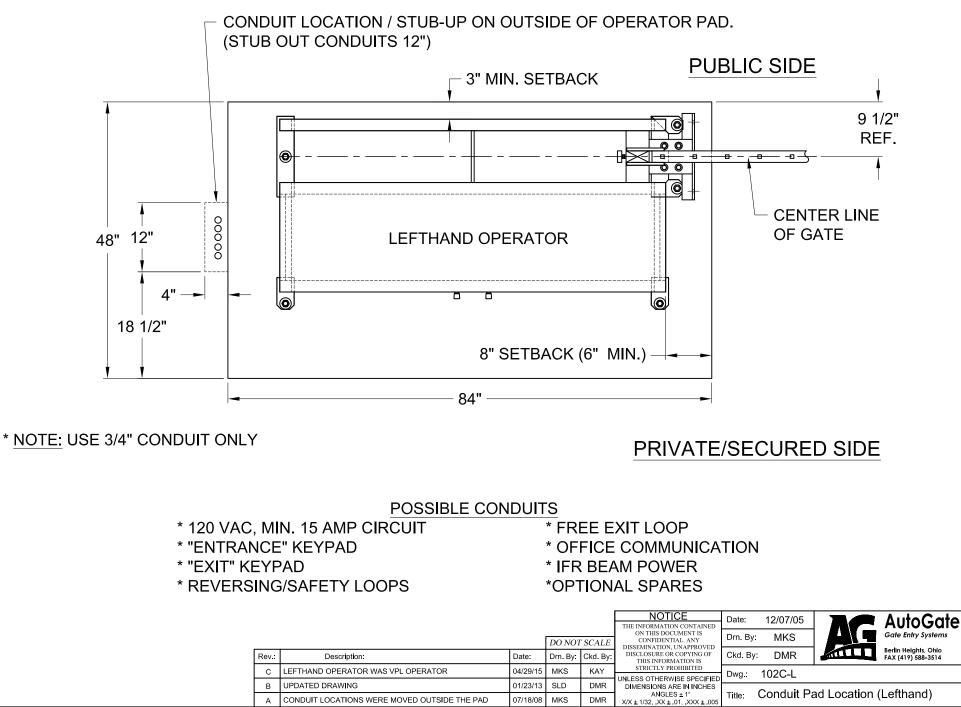


		DO NOT SCALE		CONFIDENTIAL. ANY DISSEMINATION, UNAPPROVED	ОШ. Бу.	INING				
[Rev.:	Description:	Date:	Drn. By:	Ckd. By:	DIGGLOGUIDE OD CODVIDIC OF	Ckd. By:	DMR	Berlin Heights, Ohio FAX (419) 588-3514	
	С	ENHANCED REBAR DETAIL	11/5/15	KAY	DMR	STRICTLY PROHIBITED	Dwg.:	102-P		
	В	10" TO 12" PAD THICKNESS WAS 8" TO 10"	01/24/13	SLD	KLL	DIMENSIONS ARE IN INCHES		Operator PAD Layout / Options		
	А	CONDUIT LOCATIONS WERE MOVED OUTSIDE THE PAD	07/18/08	MKS	DMR	ANGLES ± 1° X/X ± 1/32, .XX ± .01, .XXX ± .005				

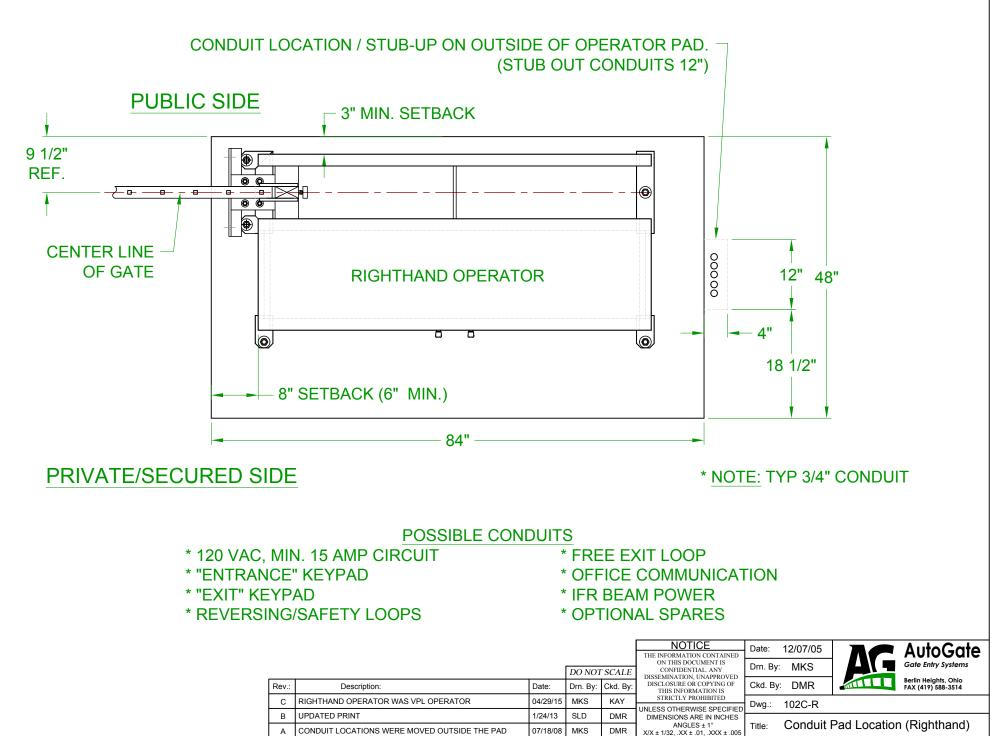
LEFTHAND OPERATOR



MKS 04/29/15

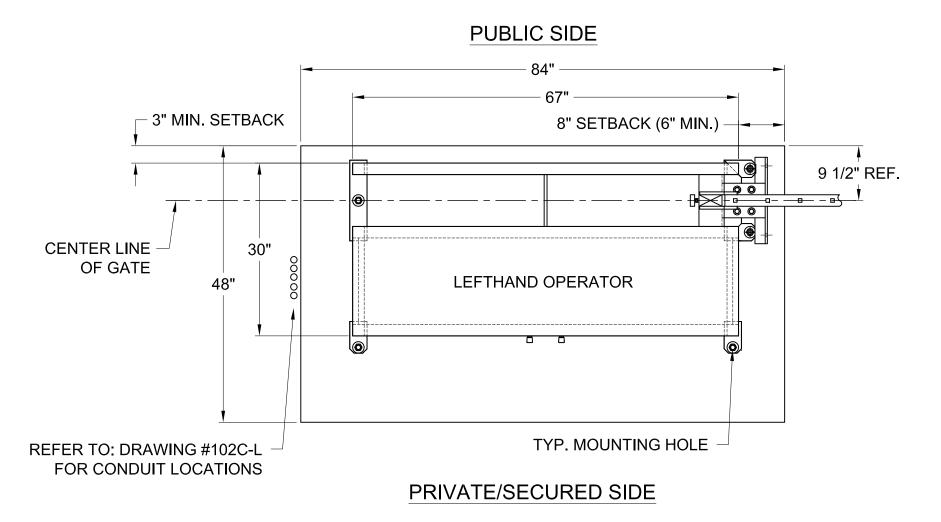
E:\AUTOCAD DRAWINGS\AUXILIARY - STD LAYOUTS - SITE PRINTS\STANDARD VPL DRAWINGS\102C-L CONDUIT PAD LOCATION LH.DWG

RIGHTHAND OPERATOR



C:\USERS\BFRITZ2\DOCUMENTS\DOCUMENTS\AUTOGATE SPEC TECH AND VIDEO\STD VPL DWG DRAWINGS\102C-R CONDUIT PAD LOCATION RH.DWG

LEFTHAND OPERATOR (RIGHT HAND IS MIROR IMAGE)



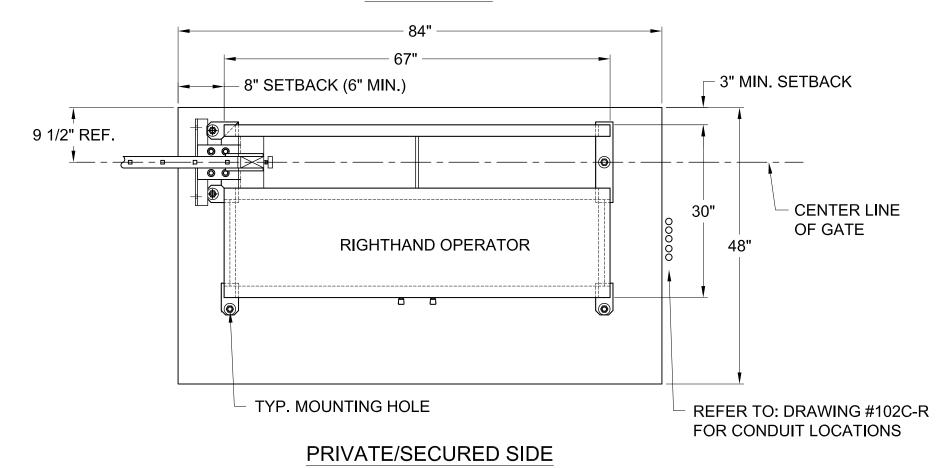
NOTES:

- 1) PAD DIMENSIONS CAN VARY PER SITE
- 2) LEAVE AT LEAST 3" BETWEEN ANCHOR AND EDGE OF PAD
- 3) ALL PADS MUST BE POURED LEVEL AND BELOW LOCAL FROST LINE DEPTH

		DO NOT SCALE		NOTICE THE INFORMATION CONTAINED	Date:	12/07/05	NC I	AutoGate		
Rev.:	Description:	Date:	Drn. By:		ON THIS DOCUMENT IS CONFIDENTIAL. ANY DISSEMINATION. UNAPPROVED	Drn. By	MKS		Gate Entry Systems	
D	LEFTHAND OPERATOR WAS VPL OPERATOR	04/29/15	MKS	KAY	DISCLOSURE OR COPYING OF THIS INFORMATION IS	Ckd. By	DMR		Berlin Heights, Ohio FAX (419) 588-3514	
С	UPDATED PRINT	1/23/13	SLD	DMR	STRICTLY PROHIBITED	Dwg.:	102-L			
В	REMOVED "STUB CONDUITS UNDER OPERATOR WHEN POSSIBLE" NOTE	02/04/10	MKS	DMR	DIMENSIONS ARE IN INCHES		Ctandard	Ded Lavaut	ayout (Lefthand)	
A	CONDUIT LOCATIONS WERE MOVED OUTSIDE THE PAD	07/18/08	MKS	DMR	ANGLES ± 1° X/X ± 1/32, .XX ± .01, .XXX ± .005	Title:	Standard	Pad Layout	(Leithand)	
	E:\AUTOCAD DRAWINGS\AUXILIARY - STD LAYOUTS - SITE PRINTS\STANDARD VPL DRAWINGS\102-L STANDARD PAD LAYOUT LH.DWG									

RIGHTHAND OPERATOR

PUBLIC SIDE



NOTES:

- 1) PAD DIMENSIONS CAN VARY PER SITE
- 2) LEAVE AT LEAST 3" BETWEEN ANCHOR AND EDGE OF PAD
- 3) ALL PADS MUST BE POURED LEVEL AND BELOW LOCAL FROST LINE DEPTH

				SCALE	NOTICE THE INFORMATION CONTAINED ON THIS DOCUMENT IS	Date:	12/07/05	M	AutoGate
Rev.:	Description:	Date:	Drn. By:	Ckd. By:	CONFIDENTIAL. ANY DISSEMINATION, UNAPPROVED	Drn. By	MKS		Gate Entry Systems
D	RIGHTHAND OPERATOR WAS VPL OPERATOR	04/29/15	MKS	KAY	DISCLOSURE OR COPYING OF THIS INFORMATION IS	Ckd. By	DMR		Berlin Heights, Ohio FAX (419) 588-3514
С	UPDATED DRAWING	1/24/13	SLD	DMR	STRICTLY PROHIBITED	Dwg.:	102-R		
В	REMOVED "STUB CONDUITS UNDER OPERATOR WHEN POSSIBLE" NOTE	02/04/10	MKS	DMR	DIMENSIONS ARE IN INCHES		Chanaland		(Dialath an d)
Α	CONDUIT LOCATIONS WERE MOVED OUTSIDE THE PAD	07/18/08	MKS	DMR	ANGLES ± 1° X/X ± 1/32, .XX ± .01, .XXX ± .005	Title:	Standard	Pad Layout	(Righthand)
E:\AUTOCAD DRAWINGS\AUXILIARY - STD LAYOUTS - SITE PRINTS\STANDARD VPL DRAWINGS\102-R STANDARD PAD LAYOUT RH.DWG									